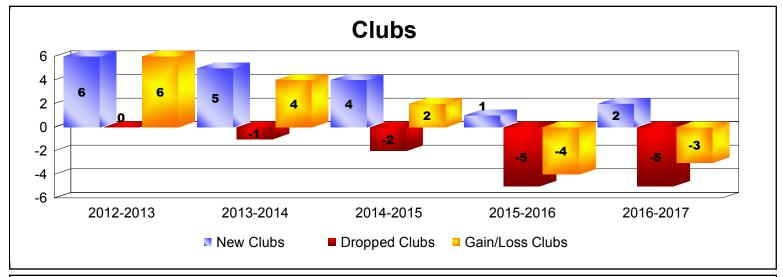
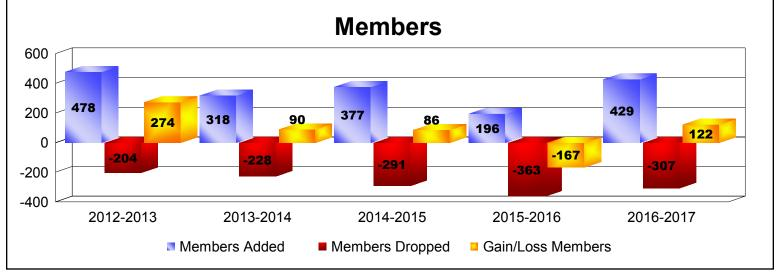
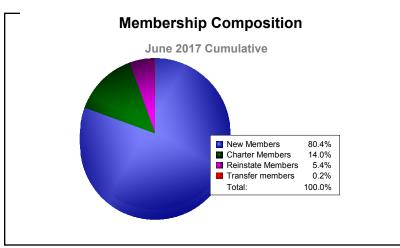
District F 2

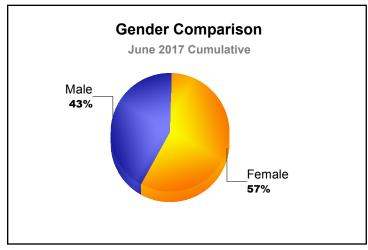
As of June 2017 Cumulative

Year	New Clubs	Dropped Clubs	Gain/ Loss Clubs	New Members	Charter Members	Reinstate Members	Transfer Members	Total Member Added	Total Members Dropped	Gain/ Loss Members
2012-2013	6	0	6	263	192	20	3	478	-204	274
2013-2014	5	-1	4	187	123	7	1	318	-228	90
2014-2015	4	-2	2	219	128	29	1	377	-291	86
2015-2016	1	-5	-4	141	39	15	1	196	-363	-167
2016-2017	2	-5	-3	345	60	23	1	429	-307	122
Average	4	-3	1	231	108	19	1	360	-279	81









MBR0065 Page 1 of 1 7/21/2017 12:53:10PM